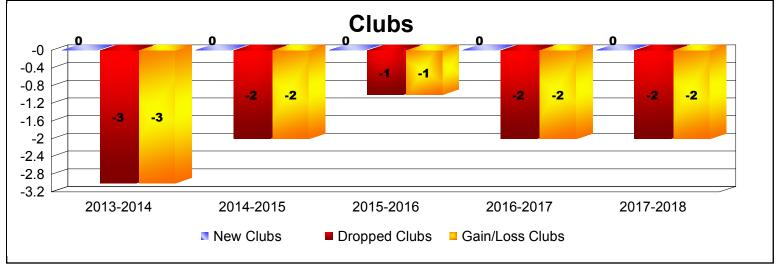
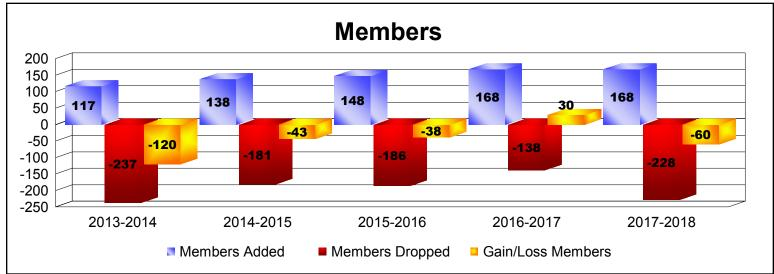
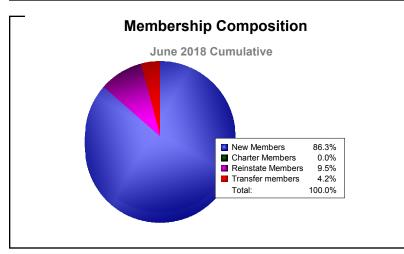
District 5 SKS

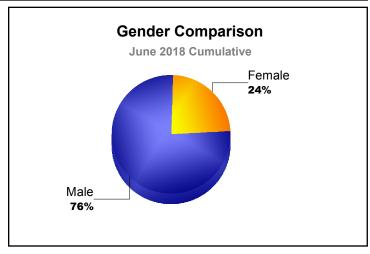
As of June 2018 Cumulative

Year	New Clubs	Dropped Clubs	Gain/ Loss Clubs	New Members	Charter Members	Reinstate Members	Transfer Members	Total Member Added	Total Members Dropped	Gain/ Loss Members
2013-2014	0	-3	-3	106	2	3	6	117	-237	-120
2014-2015	0	-2	-2	119	3	4	12	138	-181	-43
2015-2016	0	-1	-1	136	3	2	7	148	-186	-38
2016-2017	0	-2	-2	153	5	4	6	168	-138	30
2017-2018	0	-2	-2	145	0	16	7	168	-228	-60
Average	0	-2	-2	132	3	6	8	148	-194	-46









MBR0065 Page 1 of 1 8/27/2018 9:24:35AM